

# GUJCOT TRADE ASSOCIATION WEEKLY REPORT 28-Jan-2023

#### Market Movement from 23rd Jan 2023 to 28th Jan 2023.

- NY future traded in sideways this week. Better export sales has given some boost and intraday trade high on 88.88 but there was strong resistance on 88+. Farmers also fix some quantity on higher rate. Ultimately NY March settle near unchanged to last week just gain 19 points.
- U. S. Export Sales was decent with China back in the game also supported by Pakistan. Sales was 2,19,100 bales and shipment also better at 1,77,900 bales.
- India physical market stay between the narrow range of 61,500-62,300.
- Demand for export of raw cotton also started as Indian price is now competitive. Yarn export also is better now.
- Indian basis now narrowed near 9 to 10 on NY March.
- In next week demand from domestic mills is expected as mills will continue to build more inventory. Arrival also remained better this week as farmers have accepted current price range.
- Hope for better new week.



### WEEKLY REPORT 28-Jan-2023

#### Global

### **US Weekly Export Sales**

- Net UPLAND sales of 2,13,700 RB for 2022-2023 were up 2 percent from the previous week and up noticeably from the prior 4-week average. Increases primarily for China (59,200 RB), Turkey (55,200 RB), Vietnam (42,400 RB, including 3,500 RB switched from China and switched from Japan), 200 RB (22,000 Pakistan RB, including decreases of 700 RB), and Egypt offset RB), were (8,800)reductions primarily for Honduras (6,100 RB).
- Total net UPLAND sales of 6,100 RB for 2023-2024 were for Honduras.
- UPLAND Exports of 1,75,800 RB
  were down 4 percent from the previous week, but up 24 percent
  from the prior 4-week average. The destinations were primarily to
  China (56,700 RB), Pakistan (40,600 RB), Mexico (14,000 RB),
  Vietnam (13,200 RB), and Turkey (10,300 RB).
- Net sales of PIMA totaling 5,400 RB for 2022-2023 were up noticeably from the previous week and from the prior 4-week average. Increases were primarily for China (3,100 RB), Pakistan (1,300 RB), and Thailand (900 RB).
- PIMA Exports of 2,100 RB were down 66 percent from the previous week and 58 percent from the prior 4-week average. The destinations were to Peru (900 RB), Taiwan (400 RB), Turkey (400 RB), and Bangladesh (300 RB).

US Export Sales	19-Jan-2023		
Marketing Year 2022-23			
Upland Gross Sales	2,21,100		
Cancellation	7,400		
Net Upland Sales	2,13,700		
PIMA Gross Sales	5,400		
Cancellation	0		
Net PIMA Sales	5,400		
Total Gross Sales	2,26,500		
<b>Total Cancellation</b>	7,400		
Total Net Sales	2,19,100		
Shipme	ents		
UPLAND	1,75,800		
PIMA	2,100		
Total Shipment	1,77,900		
Marketing Yea	ar 2023-24		
Net Upland Sales	6,100		
Net PIMA Sales	0		
Total Net Sales	6,100		
All Figures in US	Running Bale		



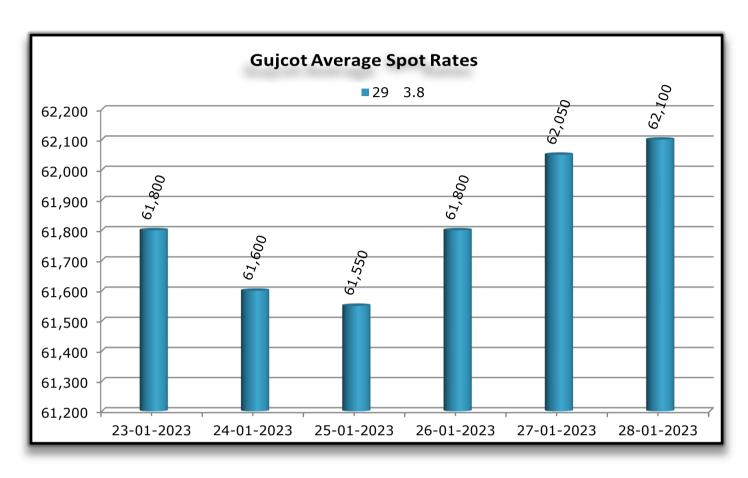
# GUJCOT TRADE ASSOCIATION WEEKLY REPORT 28-Jan-2023

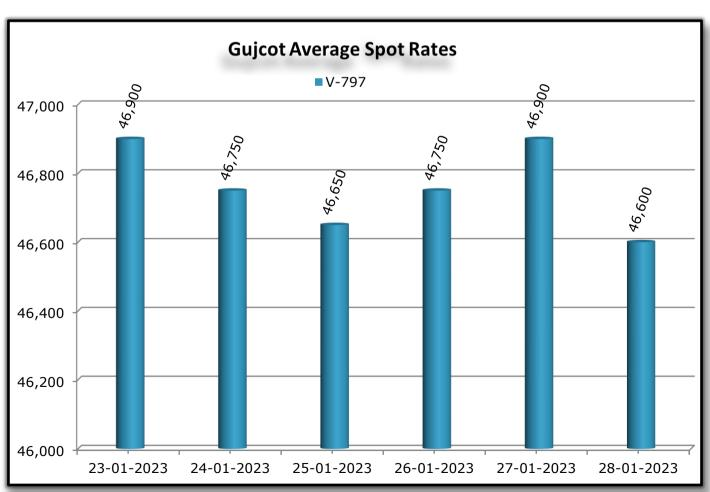
Gujarat Spot Rate Weekly Changes							
Variety Stapl Lengt	Staple	Mic.	21-01-2023	28-01-2023	Change	Change (in Per.)	
	Length				W/W	W/W	
Shankar 6	29mm	3.8	62,400	62,100	-300	-0.48%	
V-797	V-797 13% Trash		47,300	46,600	-700	-1.50%	
MCX Spot Rate			29,910	29,820	-90	-0.30%	
USD-INR Exchange			81.12	81.52	0.40	0.49%	

Average Rate of Last week						
Voviete.	Staple Length	Mic.	Price Range		A 016 D	
Variety			Low	High	Average Of 6 Days	
Shankar 6	29	3.8	61,550	62,100	61,817	
Shankar 6	28.5	3.7	No Quote	No Quote	No Quote	
Shankar 6	28	3.6	No Quote	No Quote	No Quote	
Shankar 6	27	3.2	No Quote	No Quote	No Quote	
Shankar 6	26	3.0	No Quote	No Quote	No Quote	
V-797	V-797 13% Trash		46,600	46,900	46,758	
M	MCX Spot Rate			29,820	29,707	
USD	USD Exchange Rate			81.72	81.56	

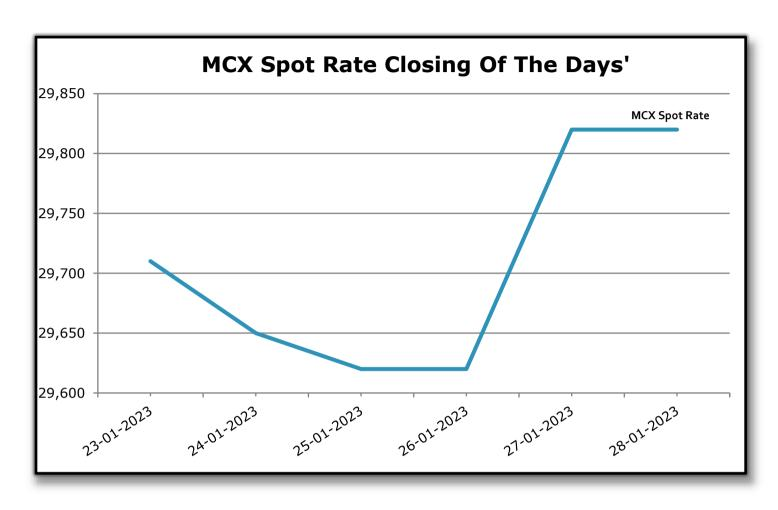
Rate Of Last Week					
Date	29 3.8	V-797	MCX Spot Rate	USD-INR Exchange	
23-01-2023	61,800	46,900	29,710	81.39	
24-01-2023	61,600	46,750	29,650	81.72	
25-01-2023	61,550	46,650	29,620	81.59	
26-01-2023	61,800	46,750	29,620	81.59	
27-01-2023	62,050	46,900	29,820	81.52	
28-01-2023	62,100	46,600	29,820	81.52	

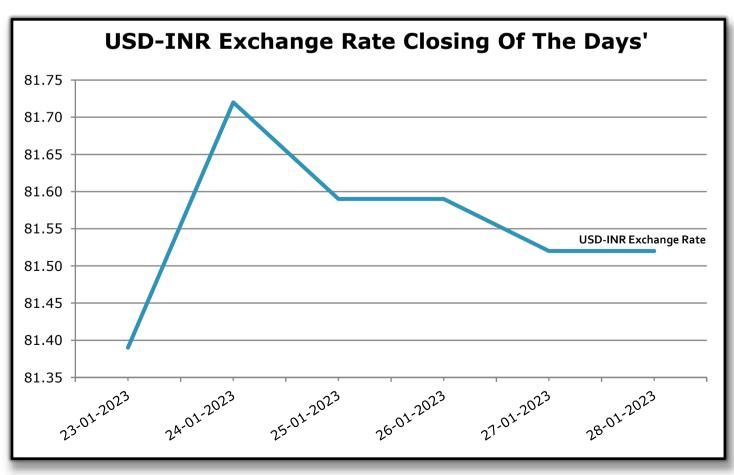






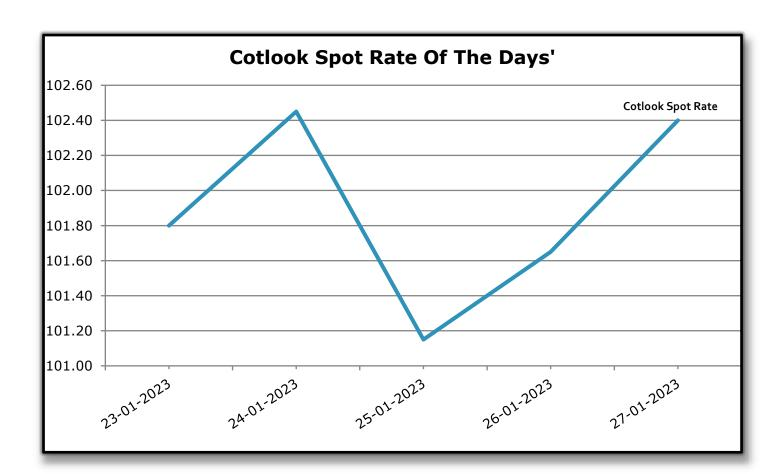


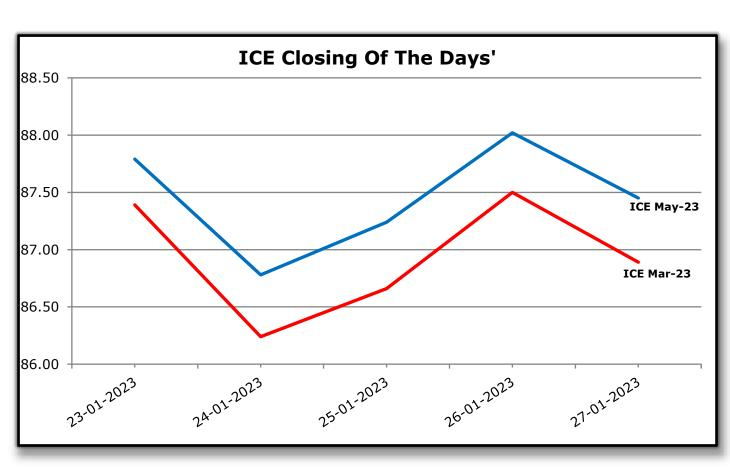






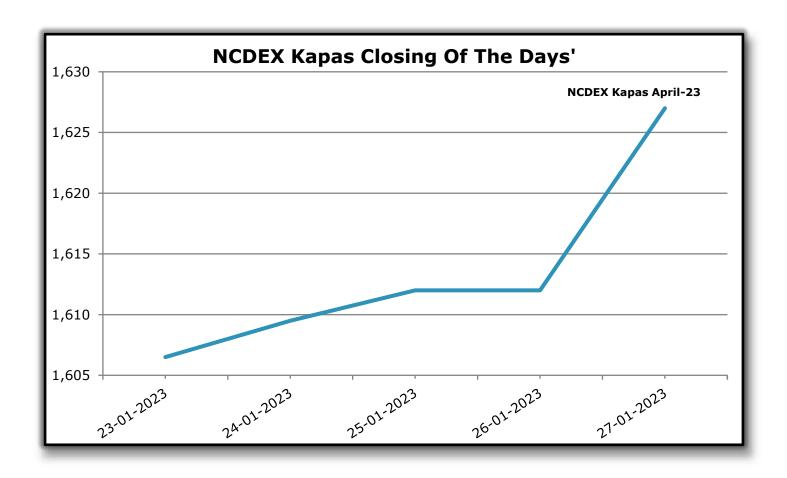
Foreign Indices				
Date	Cotlook	10	CE	
	Spot Rate	Mar-23	May-23	
23-01-2023	101.80	87.39	87.79	
24-01-2023	102.45	86.24	86.78	
25-01-2023	101.15	86.66	87.24	
26-01-2023	101.65	87.50	88.02	
27-01-2023	102.40	86.89	87.45	







Indian Indices			
Doto	NCDEX Kapas		
Date	April		
23-01-2023	1,606.50		
24-01-2023	1,609.50		
25-01-2023	1,612.00		
26-01-2023	1,612.00		
27-01-2023	1,627.00		

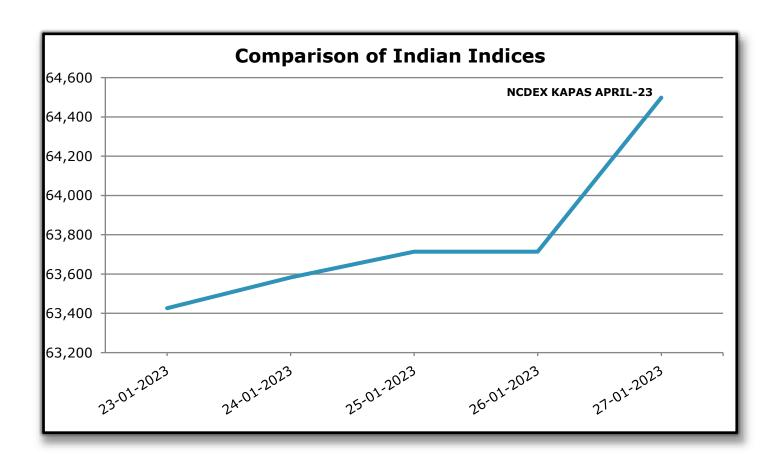




### WEEKLY REPORT 28-Jan-2023

Indian Indices in Candy Rate				
Data	NCDEX Kapas			
Date	April			
23-01-2023	63,426			
24-01-2023	63,583			
25-01-2023	63,714			
26-01-2023	63,714			
27-01-2022	64,498			

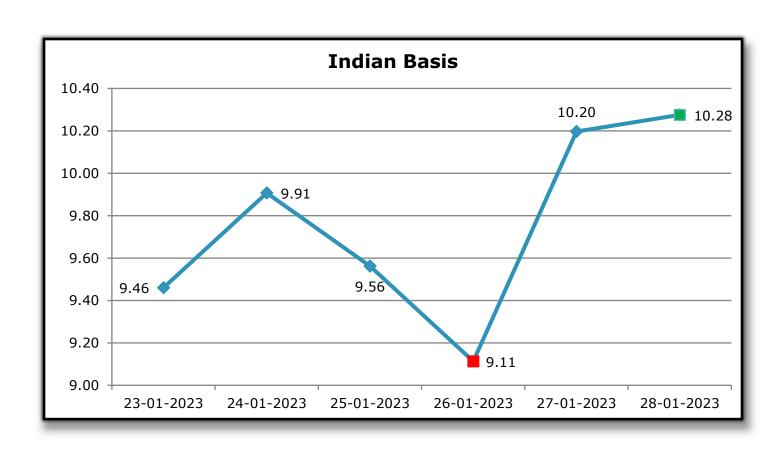
Remark :- For NCDEX Kapas we have taken seed rate 675/20 Kg to convert in Candy.





# GUJCOT TRADE ASSOCIATION WEEKLY REPORT 28-Jan-2023

Indian Basis						
DATE	29 MM	USD-INR	CENTS/LB	ICE MAR	BASIS	
23-01-2023	61,800	81.39	96.85	87.39	9.46	
24-01-2023	61,600	81.72	96.15	86.24	9.91	
25-01-2023	61,550	81.59	96.22	86.66	9.56	
26-01-2023	61,800	81.59	96.61	87.50	9.11	
27-01-2023	62,050	81.52	97.09	86.89	10.20	
28-01-2023	62,100	81.52	97.17	86.89	10.28	





#### WEEKLY REPORT

28-Jan-2023

#### **IN THE WEEK AHEAD**

- Friday at 2:30 p.m. Central Commitments of Traders
- Thursday at 7:30 a.m. Central Export Sales Report
- Thursday at 2:30 p.m. Central Cotton On-Call

One stop solution for all cotton related reports and information.

Visit <a href="https://www.gujcot.com">https://www.gujcot.com</a>. It's updated every day in real time.

#### You can view

- Gujarat Daily Spot Rate at 5:30 pm and Historical Data
- Gujarat Latest Pressing Report and Historical Data
- Daily Weather Report
- Cotton Advisory Board Balance sheet and Area, Production, Yield reports from cotton season 1991-1992 to 2017-2018 estimate available from Menu->Reports
- All Historical Gujcot Weekly Reports Menu->Reports
- All India Cotton Sowing data
- Gujarat Cotton Sowing District wise Report
- US Export Sales Report
- US Crop Progress Report
- China Cotton Auction Update
- International Cotton Indices and Spot Rates.
- USDA WASDE Report
- ICE Cotton On Call Report
- And All other National & International reports and upcoming events

#### **Report Sponsors:**

Click on Sponsor's Logo to visit Sponsor's Website







#### Report prepared by

Kalpesh Patel

Manager

**SGujcot Trade Association**